

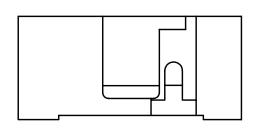
ACAD

STATUS**Released** Printed: Jul 15, 2005

22526

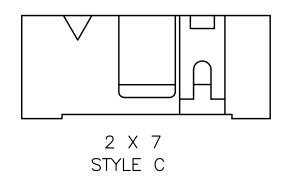
PDM: Rev:G

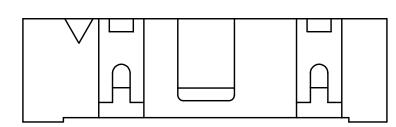
PRODUCT NUMBER SEE TABLE



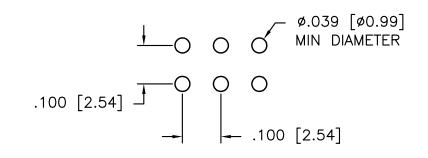
2 X 5 STYLE B - NO TRIANGLE FOR POSITION #1

1 | 2





2 X 8 & LARGER STYLE D



RECOMMENDED HOLE PATTERN


1 | 2

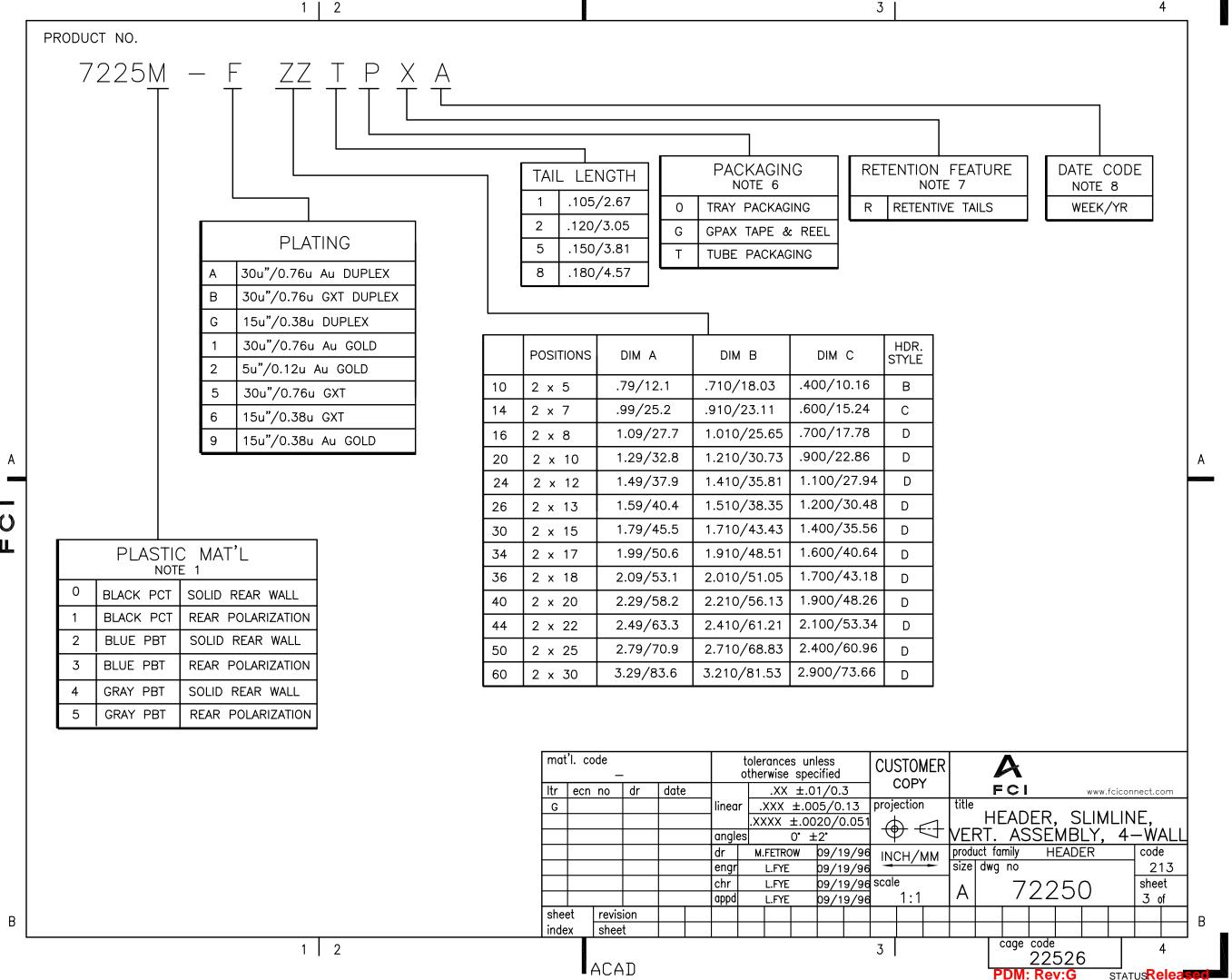
NOTES:

- PLASTIC MATERIAL: (SEE TABLES) 30% GLASS FILLED, FLAME RETARDANT PER UL-94-VO
- 2. PIN MATERIAL: PHOS BRONZE.
- (3) 4 LBS/1.8 KG MIN PIN RETENTION.
- (4) PIN CONTACT SURFACE IS TO BE FREE OF BURRS, SCRATCHES AND PLASTIC DEBRIS.
- (5) FOR SIZES 2 X 5 & 2 X 7, ONLY ONE POLARIZATION SLOT ON THE SAME END AS POSITION #1.
- (6.) PACKAGING: (SEE TABLES) "O" = TRAY PACKAGE. (THE STANDARD METHOD OF PACKAGING) "G" = GPAX TAPE AND REEL "T" = TUBE PACKAGING
- 7. PART NUMBERS WITH "R" FOLLIWING THE PART NUMBER WILL HAVE RETENTIVE TAILS. (ONLY PARTS WITH TAIL LENGTHS OF .105, .120 AND .150) TWO PAIR OF PINS LOCATED APPROXIMATELY IN THE CENTER OF 2X14 AND SMALLER SIZE ARE TO BE KINKED. TWO PAIR OF PINS LOCATED ON EACH END OF 2X15 AND LARGER ARE TO HAVE 2 PAIR OF PINS KINKED ON EACH END.
- (8.) ADD AN "A" ON THE END OF THE PART NUMBER FOR SPECIAL PRINTING (DATE CODE WEEK/YR)

mat	'l. co	ode –	-			tolerances unless otherwise specified				CUSTOMER				4						
ltr	ecn	no dr date			.XX ±.01/0.3			COPY					CI			www.	fcicor	nect.com	1	
G				linear	.XXXX ±.0020/0.051			projection			title					NI 11 4	1 16			
								$\bigoplus \circlearrowleft$		HEADE			EK	ER, SLIMLII SEMBLY, 4			NE,			
				angles						MFI	<u>₹I.</u>	<u>I. ASSE</u>			<u>:MBLY,</u>		<u>4-WALL</u>			
					dr	M.FETROW	09/	09/19/96		INCH/MM				family HEADER			ER		code	
					engr	L.FYE	09/	[′] 19/96	scale		1 .	dwg no				213 sheet				
					chr	L.FYE	09/1	¹ 19/96				72250								
					appd	L.FYE	09/	09/19/96		1:1		Α	12200				2 of			
she	et	revision																		
inde	ex	sheet																		
									3				(cage	code	5 50	2		4	

22526 STATUS**Released** Printed: Jul 15, 2005 PDM: Rev:G





STATUS**Released** Printed: Jul 15, 2005